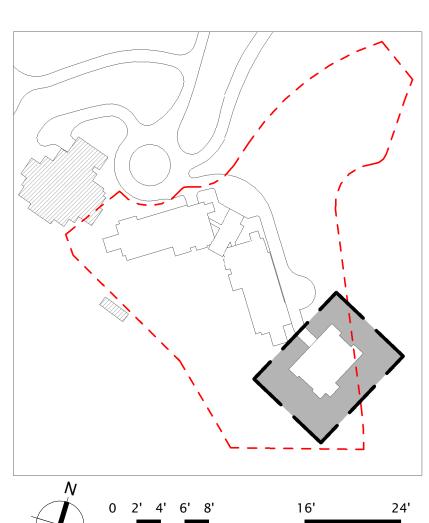


Keynote		Detail	S
1/AG-CS	Crushed Stone with Agg Base	4/L401	1,076 S
1/AG-RS	Mexican Pebble with Agg Base	6/L401	952 S
1/PV-C	Concrete 4" - Broom Finish with Sawcut Scoring	2/L401	2,237 S
1/PV-CAW4	Concrete 4"- White with Acid Wash with Sawcut Scoring		20,837 S
1/PV-CIC	Concrete 4"-Integral Color with Decorative Scoring	1/L401	6,042 S
1/UPV-STN - COPE	Stone Paver - Monolithic - 96x12x12 - Pool Coping	CLOWARD	470 S
1/UPV-STN-B	Basalt Paver - Monolithic - 96x12x2 - with Conc Base	12/L401	712 S
1/UPV-STN-BRID GE	Granite Paver - Monolithic - 96x12x2 - with Concrete Base Bridge	12/L401	121 S
1/UPV-STN-G	Granite Paver - Monolithic - 96x12x3 - with Concrete Base	12/L401	4,914 S
1/UPV-STN-G DRAIN	Granite Paver - Monolithic - 96x12x2 - with Trench Drain Under	6/L402	174 S

$\cap \mathcal{O}$	
UZ JOINTS	

	NTS				
Keynote			Detail		
03 SIT	E STAIRS				
Keynote			Detail	SF	
3/STRS-BA 3/STRS-C	Basalt Treads on CIP Base - 6"x12"x5" Concrete Stair - 6" x 12" - Acid Wash Natural Gray wi	13/401 with Concrete with 15/L401		452 SF 1,489 SF	
3/STRS-GR	Shadowline Granite Treads on Concrete Base - 6"x12"		13/401	1,272 SF	
	E WALLS				
Keynote	E WALLO	Detail VSI	- / FF		
4/CW6	6" Concrete Wall Boardform		98 SF		
4/CW6-HT12	Hot Tub Wall - 12		30 SF		
4/CW8 4/CW12	8" Concrete Wall Boardform 12" Concrete Wall Boardform		6 SF 27 SF		
4/CW12-BASALT			70 SF		
4/CW24 4/CW24-BASALT	24" Concrete Wall Boardform 24" Basalt		19 SF 78 SF		
	24 Dasail		0 05		
VJ SIT Keynote	E AMENITIES	Detail		Count	
	Surface Mount Mild Charl				
5/BIKE 5/BOULDER	Surface Mount Mild Steel Basalt Boulder	7/L402 18/401		3 113	
5/FF	Pyre-T 96"x36"x15" - fire feature by Outdoor Elements	3/402		4	
5/SF-1SEAT	MamaGreen_BND011_BONDI BEAU	INT DES		15	
5/SF-4SEAT	1-seater.0001 MamaGreen_BND023_BONDI BEAU 4-seater	INT DES		8	
5/SF-ADCHR	Grand Adirondack Chair - Ipe - The Best Adirondack Chair.com	INT DES		6	
5/SF-ADCHR2	MammaGreen_BND001_BONDI Adirondack	INT DES		8	
5/SF-BTABLE	Bistro Table (TBD with ID)	INT DES		3	
5/SF-CHAIR 5/SF-DINING1	MamaGreen_Allux_Casual Chair (MZ037) MamaGreen_Allux Dining Table (MZ209)	INT DES INT DES		8 4	
5/SF-DINING2	MamaGreen_Allux Dining Table (MZ211)	INT DES		3	
5/SF-DNG2 5/SF-LOUNG_1	Dining Table (Interior Designer) MamaGreen_Allux_Lounger with wooden wheels	INT DES INT DES		1 8	
5/SF_TABLE-SID	(MZ500) E 18" Side Table - Per Interior Design	INT DES		8	
5/WF-POOL	POOL	CLOWARD		1	
5/WF-HT	Hot Tub	CLOWARD		208 SF	
06 SIT	E RAILINGS AND FENCES				
Keynote		Detail		LF	
6/GR18	Kukio - Flat - Space - Wire Mesh - 18"	8/L402		45'	
6/GR42	Kukio - Flat - Space - Wire Mesh - 42"	1/L403		27'	
5/HR36	Kukio - Posts - Flat - Spaced - 36"	6/L403		157' 228'	
				220	
	MATCH IN WITH THE OKA DETAIL FOR THE KUKIO HAND / G RIATIONS OF NO-MESH AND HEIGHT DIFFERENCES	guardrail. Adjust	DESIGN TO M	IEET	
07					
	E LIGHTING				
	E LIGHTING	Detail		Count	
Keynote		Detail		Count	
Keynote 08 SIT	E LIGHTING E DRAINAGE				
Keynote 08 SIT		Detail Detail		Count	
Keynote 08 SIT Keynote		Detail		Count	
Keynote 08 SIT Keynote					
Keynote 08 SIT Keynote Keynote		Detail		Count	
Keynote 08 SIT Keynote Keynote 09 PLA	E DRAINAGE	Detail		Count	
Keynote 08 SIT Keynote 09 PLA Keynote	E DRAINAGE ANTING AREAS Slope Stabilization / Native Alpine Groundcover	Detail Detail		Count Length	
Keynote Content Keynote Content Keynote Meynote 9/NPA 9/PA	E DRAINAGE ANTING AREAS Slope Stabilization / Native Alpine Groundcover Landscaping Areas Planting Area	Detail Detail		Count Length SF 62,637 SF 26,910 SF	
Keynote 08 SIT Keynote Keynote 09 PLA Keynote 9/NPA	E DRAINAGE ANTING AREAS Slope Stabilization / Native Alpine Groundcover Landscaping Areas	Detail Detail		Count Length SF 62,637 SF	
Keynote OB SIT Keynote Keynote OD PLA Keynote WNPA WPA WSOD-LAWN	E DRAINAGE ANTING AREAS Slope Stabilization / Native Alpine Groundcover Landscaping Areas Planting Area Lawn	Detail Detail		Count Length SF 62,637 SF 26,910 SF	
Keynote 08 SIT Keynote 09 PL/ Keynote 9/NPA 9/SOD-LAWN	E DRAINAGE ANTING AREAS Slope Stabilization / Native Alpine Groundcover Landscaping Areas Planting Area	Detail Detail		Count Length SF 62,637 SF 26,910 SF	



KEYMAP 3 1" = 200'-0" DISCLAIMER:

THE DESIGNS SHOWN AND DESCRIBED HERIN (INCLUDING ALL TECHNICAL DRAWINGS, GRAPHIC REPRESENTATIONS, AND MODELS THEREOF) ARE PROPRIETARY AND CAN NOT BE COPIED, DUPLICATED, OR COMMERCIALLY EXPLOITED IN WHOLE OR IN PART WITHOUT THE SOLE AND EXPRESS WRITTEN PERMISSION FROM ENVIRONMENTAL PLANNING GROUP GROUP (EPG). ENVIRONMENTAL PLANNING GROUP GROUP (EPG) PROVIDED QUANTITIES ARE CALCULATED BASED ON THE 3D MODEL PROGRESS. CONTRACTORS ARE RESPONSIBLE FOR REVIEWING THE DESIGN AND PROVIDING THEIR OWN CALCULATIONS AND AREAS FOR THE PURPOSES OF COST ESTIMATING / BIDDING. ALL QUANTITIES AND COST ASSUMPTIONS TO BE REVIEWED WITH AND APPROVED BY THE LANDSCAPE ARCHITECT.

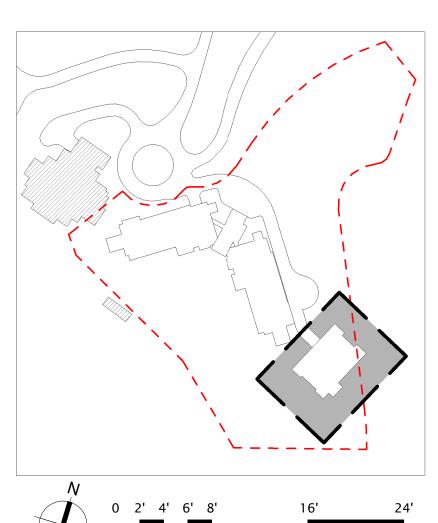
DAVID 2. HARRIS 0. 8852864 S/GNED 11/21/22				
ATE OF ULAT				
159 South Jackson St, Suite 600 Seattle, Washington 98104 USA +1 206 624 5670 olsonkundig.com				
Olson Kundig	project: SOMMET BLANC RESIDENCE 1 ADDRESS PARK CITY, UT			
White Summit Deve PO Box 98 Park City, Uta	0022			
<u>Acoustic Consultant</u> BRC Acoustics 1932 1st Ave, Suite 620 Seattle, WA 98101				
<u>Pool Consultant</u> Cloward H20 2696 N University Ave, St Provo, UT 84604	uite 290			
<u>Landscape Architect</u> EPG Design 6949 South High Tech Dri Midvale, Utah 84047	ive, Suite 100			
<u>Specifications Writer</u> Friday Group 88 Mainelli Road				
Middlebury, VT <u>Code Consultant</u> Holmes 600 1st Avenue, Suite 200	DA			
600 1st Avenue, Suite 200A Seattle, WA 98104 <u>Fire Protection Engineer</u> Jensen Hughes One Research Drive, Suite 305C				
Westborough, MA 01581 <u>Vertical Transportation Co</u> Lerch Bates	onsulatant			
19515 North Creek Parkway, Suite 304 Bothell, WA 98011 <u>Structural Engineer</u> Magnusson Klemencic Associates				
1301 5th Ave, Suite 3200 Seattle, WA 98101 <u>Lighting Designer</u> O-				
1319 SE MLK Blvd, Suite 210 Portland, Oregon 97219 <u>Building Envelope Consultant</u> RDH				
RDH 2101 N 34th St Seattle, WA 98103 <u>Accessibility Consultant</u>				
Studio Pacifica 2144 Westlake Ave N, Su Seattle, WA 98109 <u>MEP Engineer</u>	ite F			
WSP USA 1001 Fourth Ave., Suite 3 Seattle, WA 98154	100			
principal architectDavid Harris project managerGrant Hardy drawn byGrant Hardy				
checked by <u>Checker</u> job no. 20052 date May 23, 2022 revisions:				
revisions:				
no. date				
DOCUMENT				
May 23, 2	UZZ			
LAYOUT & MAT PLAN	ERIALS			

L103



Keynote		Detail	SI
1/AG-CS	Crushed Stone with Agg Base	4/L401	1,076 SI
1/AG-RS	Mexican Pebble with Agg Base	6/L401	952 SI
1/PV-C	Concrete 4" - Broom Finish with Sawcut Scoring	2/L401	2,237 SI
1/PV-CAW4	Concrete 4"- White with Acid Wash with Sawcut Scoring		20,837 S
1/PV-CIC	Concrete 4"-Integral Color with Decorative Scoring	1/L401	6,042 SI
1/UPV-STN - COPE	Stone Paver - Monolithic - 96x12x12 - Pool Coping	CLOWARD	470 S
1/UPV-STN-B	Basalt Paver - Monolithic - 96x12x2 - with Conc Base	12/L401	712 S
1/UPV-STN-BRID GE	Granite Paver - Monolithic - 96x12x2 - with Concrete Base Bridge	12/L401	121 S
1/UPV-STN-G	Granite Paver - Monolithic - 96x12x3 - with Concrete Base	12/L401	4,914 S
1/UPV-STN-G DRAIN	Granite Paver - Monolithic - 96x12x2 - with Trench Drain Under	6/L402	174 S

Keynote		Detail		LF
03 SIT	E STAIRS			
Keynote			Detail	SF
3/STRS-BA 3/STRS-C	Basalt Treads on CIP Base - 6"x12"x5" Concrete Stair - 6" x 12" - Acid Wash Natural Gray w	ith Concrete wit	13/401 h 15/L401	452 SF 1,489 SF
3/STRS-GR	Shadowline Granite Treads on Concrete Base - 6"x12"		13/401	1,272 SF
04 SIT	EWALLS			
Keynote		Detail	VSF / FF	
4/CW6	6" Concrete Wall Boardform	16/401	98 SF	
4/CW6-HT12	Hot Tub Wall - 12	17/401	480 SF	
4/CW8 4/CW12	8" Concrete Wall Boardform 12" Concrete Wall Boardform		1,966 SF 3,227 SF	
4/CW12-BASALT		17/401	970 SF	
4/CW24	24" Concrete Wall Boardform	16/401	219 SF	
4/CW24-BASALT ***L404-L408 FOR IS	24" Basait OMETRIC AND SECTION VIEWS OF WALLS THEIR ELEVATI	17/401 ON RELATIONSHI	278 SF PS	
~ -	EAMENITIES			
Keynote		Detail		Cour
5/BIKE	Surface Mount Mild Steel	7/L402		
5/BOULDER	Basalt Boulder	7/L402 18/401		11
5/FF	Pyre-T 96"x36"x15" - fire feature by Outdoor Elements	3/402		
5/SF-1SEAT	MamaGreen_BND011_BONDI BEAU 1-seater.0001	INT DES		1
5/SF-4SEAT 5/SF-ADCHR	MamaGreen_BND023_BONDI BEAU 4-seater Grand Adirondack Chair - Ipe - The Best	INT DES INT DES		
5/SF-ADCHR2	Adirondack Chair.com MammaGreen BND001 BONDI Adirondack	INT DES		
5/SF-BTABLE	Bistro Table (TBD with ID)	INT DES		:
5/SF-CHAIR	MamaGreen_Allux_Casual Chair (MZ037)	INT DES		;
5/SF-DINING1 5/SF-DINING2	MamaGreen_Allux Dining Table (MZ209) MamaGreen_Allux Dining Table (MZ211)	INT DES INT DES		•
5/SF-DNG2	Dining Table (Interior Designer)	INT DES		
5/SF-LOUNG_1	MamaGreen_Allux_Lounger with wooden wheels (MZ500)	INT DES		1
5/SF_TABLE-SIDE 5/WF-POOL	18" Side Table - Per Interior Design POOL	INT DES CLOWARI)	
5/WF-HT	Hot Tub	CLOWARD		208 SF
06 SIT	E RAILINGS AND FENCES			
Keynote		Detail		LF
6/GR18	Kukio - Flat - Space - Wire Mesh - 18"	8/L402		45'
6/GR42	Kukio - Flat - Space - Wire Mesh - 42"	1/L403		27'
6/HR36	Kukio - Posts - Flat - Spaced - 36"	6/L403		157' 228'
	MATCH IN WITH THE OKA DETAIL FOR THE KUKIO HAND / (IATIONS OF NO-MESH AND HEIGHT DIFFERENCES	guardrail. Adji	JST DESIGN TO N	IEET
07				
	ELIGHTING	Detail		Count
Keynote		Detail		Count
08 SIT	E DRAINAGE			
Keynote	· · · · · · · · · · · · · · · · · · ·	Detail		Count
Reynold		Dotain		Count
		Detail		Length
Keynote				
	NTING AREAS			
	NTING AREAS	Detail		SF
09 PLA	Slope Stabilization / Native Alpine Groundcover	Detail		SF 62,637 SF
09 PLA Keynote 9/NPA	Slope Stabilization / Native Alpine Groundcover Landscaping Areas	Detail		62,637 SF
09 PLA Keynote	Slope Stabilization / Native Alpine Groundcover	Detail		
09 PLA Keynote 9/NPA 9/SOD-LAWN	Slope Stabilization / Native Alpine Groundcover Landscaping Areas Planting Area Lawn	Detail		62,637 SF 26,910 SF
09 PLA Keynote 9/NPA 9/SOD-LAWN	Slope Stabilization / Native Alpine Groundcover Landscaping Areas Planting Area	Detail		62,637 SF 26,910 SF



KEYMAP 3 1" = 200'-0" DISCLAIMER:

THE DESIGNS SHOWN AND DESCRIBED HERIN (INCLUDING ALL TECHNICAL DRAWINGS, GRAPHIC REPRESENTATIONS, AND MODELS THEREOF) ARE PROPRIETARY AND CAN NOT BE COPIED, DUPLICATED, OR COMMERCIALLY EXPLOITED IN WHOLE OR IN PART WITHOUT THE SOLE AND EXPRESS WRITTEN PERMISSION FROM ENVIRONMENTAL PLANNING GROUP GROUP (EPG). ENVIRONMENTAL PLANNING GROUP GROUP (EPG) PROVIDED QUANTITIES ARE CALCULATED BASED ON THE 3D MODEL PROGRESS. CONTRACTORS ARE RESPONSIBLE FOR REVIEWING THE DESIGN AND PROVIDING THEIR OWN CALCULATIONS AND AREAS FOR THE PURPOSES OF COST ESTIMATING / BIDDING. ALL QUANTITIES AND COST ASSUMPTIONS TO BE REVIEWED WITH AND APPROVED BY THE LANDSCAPE ARCHITECT.

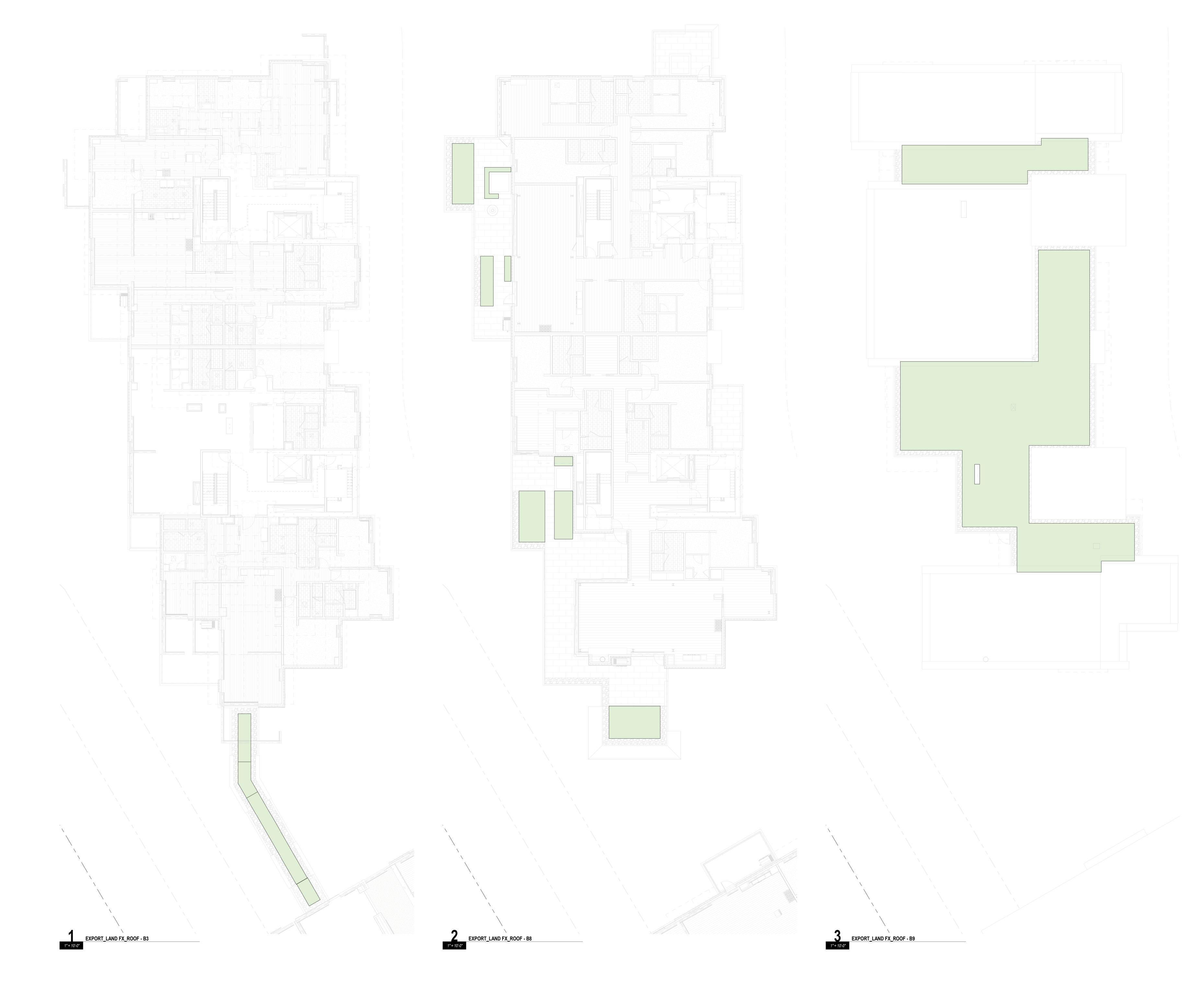
THE CLIENT, AND/OR THE CLIENT'S CONTRACTOR, IS RESPONSIBLE FOR ATTAINING OR PROVIDING THE NECESSARY CONSTRUCTION PERMIT FOR CITY CODE COMPLIANCE.

DAVID A. HARRIS O. 8852864 SIGNED 11/21/22				
Reserved for permission St, Suite 600 159 South Jackson St, Suite 600 Seattle, Washington 98104 USA +1 206 624 5670 olsonkundig.com	project: SOMMET BLANC RESIDENCE 1 ADDRESS PARK CITY, UT			
White Summit Deve PO Box 980 Park City, Utak	0022			
Acoustic Consultant BRC Acoustics 1932 1st Ave, Suite 620 Seattle, WA 98101 Pool Consultant Cloward H20 2696 N University Ave, Su Provo, UT 84604 Landscape Architect EPG Design 6949 South High Tech Dri Midvale, Utah 84047 Specifications Writer Friday Group 88 Mainelli Road Middlebury, VT Code Consultant Holmes 600 1st Avenue, Suite 200 Seattle, WA 98104 Fire Protection Engineer Jensen Hughes One Research Drive, Suit Westborough, MA 01581 Vertical Transportation Co Lerch Bates 19515 North Creek Parkw Bothell, WA 98011 Structural Engineer Magnusson Klemencic A 1301 5th Ave, Suite 3200 Seattle, WA 98101 Lighting Designer O- 1319 SE MLK Blvd, Suite Portland, Oregon 97219 Building Envelope Consult RDH 2101 N 34th St Seattle, WA 98103 Accessibility Consultant Studio Pacifica 2144 Westlake Ave N, Su Seattle, WA 98109 MEP Engineer WSP USA 1001 Fourth Ave., Suite 3 Seattle, WA 98154	ve, Suite 100 DA e 305C <u>insulatant</u> ay, Suite 304 Associates 210 tant ite F 100			
checked by <u>Ch</u> job no. 20	ecker			

LAYOUT & MATERIALS

L104

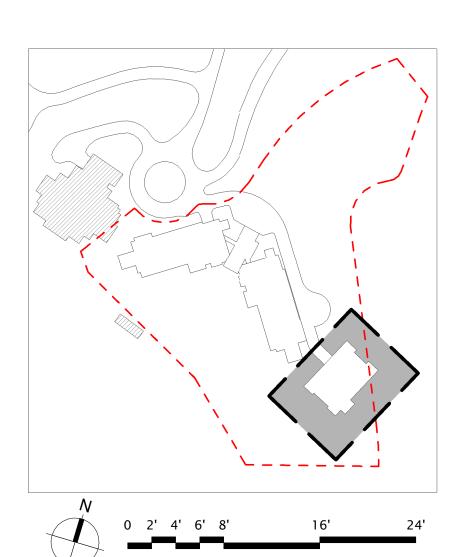
PLAN



Keynote		Detail	SI
1/AG-CS	Crushed Stone with Agg Base	4/L401	1,076 SI
1/AG-RS	Mexican Pebble with Agg Base	6/L401	952 S
1/PV-C	Concrete 4" - Broom Finish with Sawcut Scoring	2/L401	2,237 SI
1/PV-CAW4	Concrete 4"- White with Acid Wash with Sawcut Scoring		20,837 S
1/PV-CIC	Concrete 4"-Integral Color with Decorative Scoring	1/L401	6,042 S
1/UPV-STN - COPE	Stone Paver - Monolithic - 96x12x12 - Pool Coping	CLOWARD	470 S
1/UPV-STN-B	Basalt Paver - Monolithic - 96x12x2 - with Conc Base	12/L401	712 S
1/UPV-STN-BRID GE	Granite Paver - Monolithic - 96x12x2 - with Concrete Base Bridge	12/L401	121 S
1/UPV-STN-G	Granite Paver - Monolithic - 96x12x3 - with Concrete Base	12/L401	4,914 S
1/UPV-STN-G DRAIN	Granite Paver - Monolithic - 96x12x2 - with Trench Drain Under	6/L402	174 S

0	2	JOINTS

Keynote		Detail		LF
• •				
03 SITE	E STAIRS			
Keynote			Detail	SF
3/STRS-BA 3/STRS-C	Basalt Treads on CIP Base - 6"x12"x5"	ith Congrate with	13/401 15/L401	452 SF
	Concrete Stair - 6" x 12" - Acid Wash Natural Gray wi Shadowline			1,489 SF
3/STRS-GR	Granite Treads on Concrete Base - 6"x12"		13/401	1,272 SF
04 SITE	E WALLS			
Keynote		Detail VSI	= / FF	
4/CW6	6" Concrete Wall Boardform	16/401	98 SF	
4/CW6-HT12	Hot Tub Wall - 12		BO SF	
4/CW8 4/CW12	8" Concrete Wall Boardform 12" Concrete Wall Boardform	,	36 SF 27 SF	
4/CW12-BASALT		,	70 SF	
4/CW24	24" Concrete Wall Boardform		19 SF	
4/CW24-BASALT			78 SF	
~ -	OMETRIC AND SECTION VIEWS OF WALLS THEIR ELEVATION	ON RELATIONSHIPS		
05 SITE	E AMENITIES			
Keynote		Detail		Cou
5/BIKE	Surface Mount Mild Steel	7/L402		
5/BOULDER	Basalt Boulder	18/401		11
5/FF	Pyre-T 96"x36"x15" - fire feature by Outdoor Elements	3/402		
5/SF-1SEAT	MamaGreen_BND011_BONDI BEAU 1-seater.0001	INT DES		
5/SF-4SEAT	MamaGreen_BND023_BONDI BEAU 4-seater	INT DES		
5/SF-ADCHR	Grand Adirondack Chair - Ipe - The Best Adirondack Chair.com	INT DES		
5/SF-ADCHR2	MammaGreen_BND001_BONDI Adirondack	INT DES		
5/SF-BTABLE	Bistro Table (TBD with ID)	INT DES		
5/SF-CHAIR 5/SF-DINING1	MamaGreen_Allux_Casual Chair (MZ037) MamaGreen_Allux Dining Table (MZ209)	INT DES INT DES		
5/SF-DINING1 5/SF-DINING2	MamaGreen_Allux Dining Table (MZ209)	INT DES		
5/SF-DNG2	Dining Table (Interior Designer)	INT DES		
5/SF-LOUNG_1	MamaGreen_Allux_Lounger with wooden wheels (MZ500)	INT DES		
5/SF_TABLE-SIDE 5/WF-POOL	18" Side Table - Per Interior Design POOL	INT DES CLOWARD		
5/WF-FOOL	Hot Tub	CLOWARD		208 SF
v, m =111				200 31
06 SITE	E RAILINGS AND FENCES			
Keynote		Detail		LF
6/GR18	Kukio - Flat - Space - Wire Mesh - 18"	8/L402		45
6/GR42	Kukio - Flat - Space - Wire Mesh - 42"	1/L403		27
6/HR36	Kukio - Posts - Flat - Spaced - 36"	6/L403		157
				228
	MATCH IN WITH THE OKA DETAIL FOR THE KUKIO HAND / C	GUARDRAIL. ADJUST	DESIGN TO M	EET
THE SPECIFIED VAR	IATIONS OF NO-MESH AND HEIGHT DIFFERENCES			
	ELIGHTING			
	= LIGHTING	Datail		0
Keynote		Detail		Coun
~ ~				
08 SITE	E DRAINAGE			
Keynote		Detail		Count
Keynote		Detail		Length
NoyHOLE				Lengt
09 PI A	NTING AREAS			
Keynote		Detail		SF
9/NPA	Slope Stabilization / Native Alpine Groundcover			62,637 SF
JUNEA	Landscaping Areas			
	Planting Area			26,910 SF 6,592 SF
	Lawn			
	Lawn			
9/SOD-LAWN				
9/PA 9/SOD-LAWN 10 MIS	Lawn CELLANOUS ELEMENTS			



1" = 200'-0" DISCLAIMER:

KEYMAP 3

THE DESIGNS SHOWN AND DESCRIBED HERIN (INCLUDING ALL TECHNICAL DRAWINGS, GRAPHIC REPRESENTATIONS, AND MODELS THEREOF) ARE PROPRIETARY AND CAN NOT BE COPIED, DUPLICATED, OR COMMERCIALLY EXPLOITED IN WHOLE OR IN PART WITHOUT THE SOLE AND EXPRESS WRITTEN PERMISSION FROM ENVIRONMENTAL PLANNING GROUP GROUP (EPG). ENVIRONMENTAL PLANNING GROUP GROUP (EPG) PROVIDED QUANTITIES ARE CALCULATED BASED ON THE 3D MODEL PROGRESS. CONTRACTORS ARE RESPONSIBLE FOR REVIEWING THE DESIGN AND PROVIDING THEIR OWN CALCULATIONS AND AREAS FOR THE PURPOSES OF COST ESTIMATING / BIDDING. ALL QUANTITIES AND COST ASSUMPTIONS TO BE REVIEWED WITH AND APPROVED BY THE LANDSCAPE ARCHITECT.

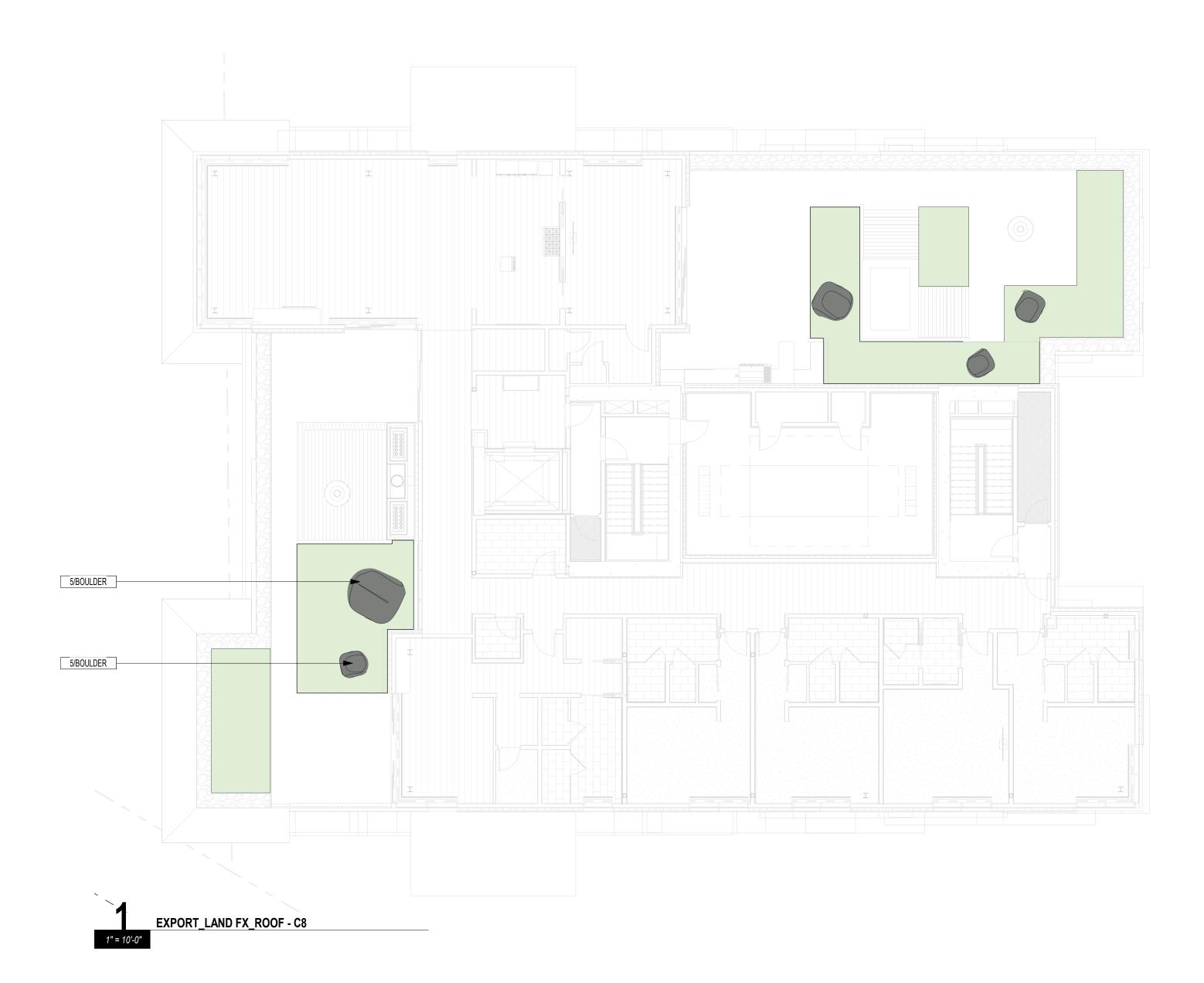
THE CLIENT, AND/OR THE CLIENT'S CONTRACTOR, IS RESPONSIBLE FOR ATTAINING OR PROVIDING THE NECESSARY CONSTRUCTION PERMIT FOR CITY CODE COMPLIANCE.

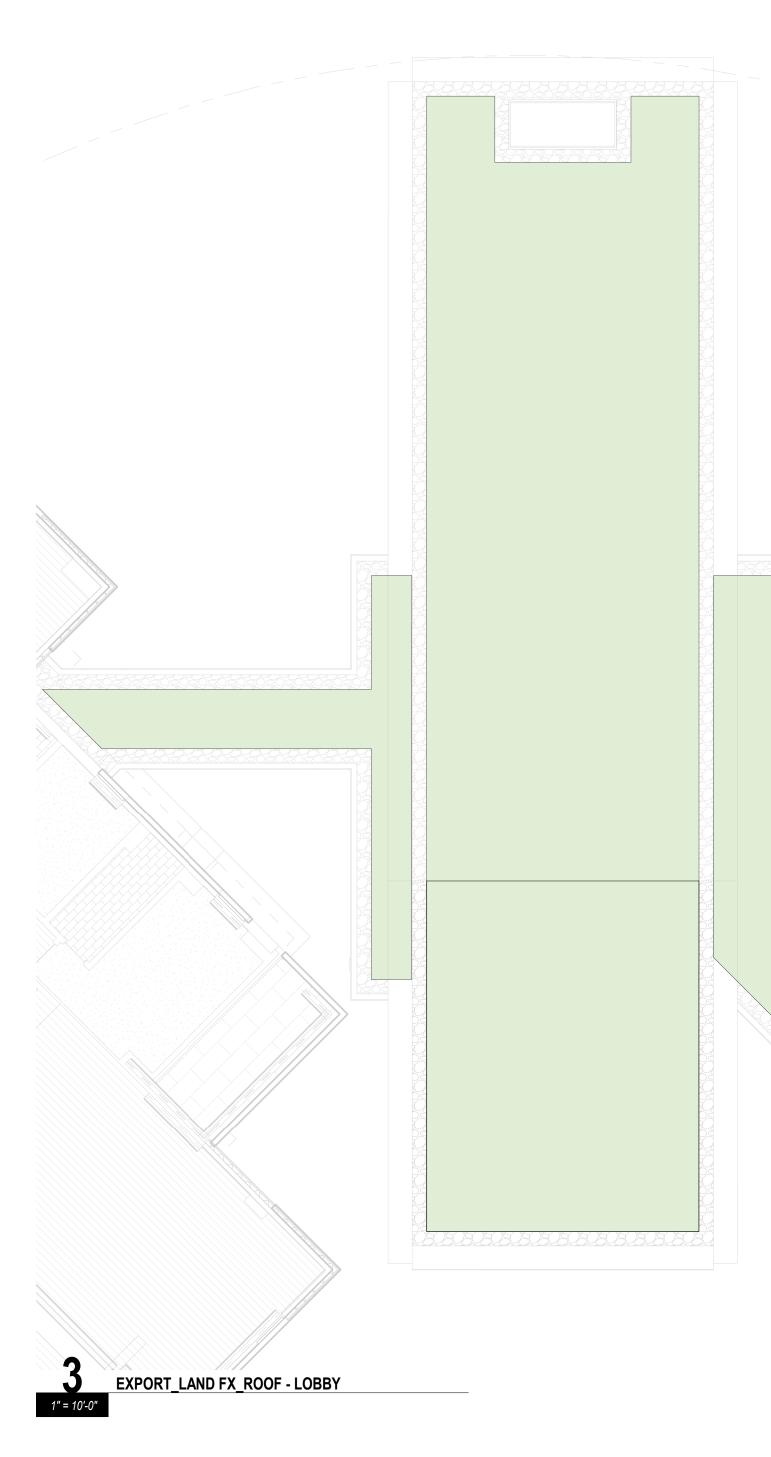
DAVID 7. HARRIS 0. 8852854				
ALE OF UTA				
Keserved for bermit stamp 159 South Jackson St, Suite 600 Seattle, Washington 98104 USA +1 206 624 5670 olsonkundig.com	Residence 1			
A UOSO A	project: SOMMET BLANC RESID ADDRESS PARK CITY, UT			
White Summit Deve PO Box 980 Park City, Utal	0022			
Acoustic Consultant BRC Acoustics 1932 1st Ave, Suite 620 Seattle, WA 98101 Pool Consultant Cloward H20 2996 N University Ave, Suite 290 Provo, UT 84604 Landscape Architect EPG Design 6949 South High Tech Drive, Suite 100 Midvale, Utah 84047 Specifications Writer Friday Group 88 Mainelli Road Middlebury, VT Code Consultant Holmes 600 1st Avenue, Suite 200A Seattle, WA 98104 Fire Protection Engineer Jensen Hughes One Research Drive, Suite 305C Westborough, MA 01581 Vertical Transportation Consulatant Lerch Bates 19515 North Creek Parkway, Suite 304 Bothell, WA 98011 Structural Engineer Magnueson Klemencic Associates 1301 5th Ave, Suite 3200 Seattle, WA 98101 Lighting Designer O- 1319 SE MLK Blvd, Suite 210 Portland, Oregon 97219 Building Envelope Consultant RDH 2101 N 34th St Seattle, WA 98103 Accessibility Consultant Stuctio Pacifica 2144 Westlake Ave N, Suite F Seattle, WA 98109				
1001 Fourth Ave., Suite 3100 Seattle, WA 98154 principal architect_David Harris				
May 23, 2	022			


LAYOUT & MATERIALS

L105

PLAN



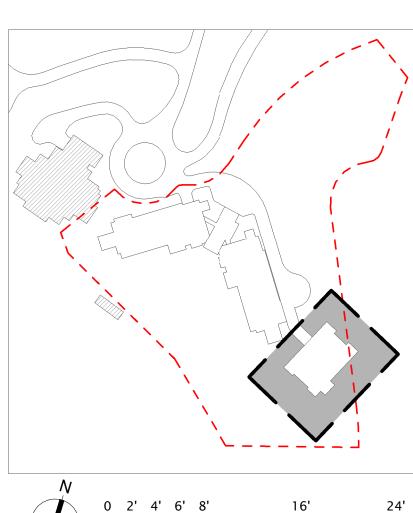




	Detail	SI
Crushed Stone with Agg Base	4/L401	1,076 SI
Mexican Pebble with Agg Base	6/L401	952 SI
Concrete 4" - Broom Finish with Sawcut Scoring	2/L401	2,237 S
Concrete 4"- White with Acid Wash with Sawcut Scoring		20,837 S
Concrete 4"-Integral Color with Decorative Scoring	1/L401	6,042 S
Stone Paver - Monolithic - 96x12x12 - Pool Coping	CLOWARD	470 S
Basalt Paver - Monolithic - 96x12x2 - with Conc Base	12/L401	712 S
Granite Paver - Monolithic - 96x12x2 - with Concrete Base Bridge	12/L401	121 S
Granite Paver - Monolithic - 96x12x3 - with Concrete Base	12/L401	4,914 S
Granite Paver - Monolithic - 96x12x2 - with Trench Drain Under	6/L402	174 S
	Mexican Pebble with Agg Base Concrete 4" - Broom Finish with Sawcut Scoring Concrete 4"- White with Acid Wash with Sawcut Scoring Concrete 4"-Integral Color with Decorative Scoring Stone Paver - Monolithic - 96x12x12 - Pool Coping Basalt Paver - Monolithic - 96x12x2 - with Conc Base Granite Paver - Monolithic - 96x12x2 - with Concrete Base Bridge Granite Paver - Monolithic - 96x12x3 - with Concrete Base	Crushed Stone with Agg Base 4/L401 Mexican Pebble with Agg Base 6/L401 Concrete 4" - Broom Finish with Sawcut Scoring 2/L401 Concrete 4". White with Acid Wash with Sawcut Scoring 1/L401 Concrete 4". Unite with Acid Wash with Sawcut Scoring 1/L401 Stone Paver - Monolithic - 96x12x12 - Pool Coping CLOWARD Basalt Paver - Monolithic - 96x12x2 - with Conc Base 12/L401 Granite Paver - Monolithic - 96x12x3 - with Concrete Base 12/L401

02 JOINTS

Keynote		Detail		LF
03 SITE	- STAIRS			
Keynote			Detail	SF
3/STRS-BA 3/STRS-C	Basalt Treads on CIP Base - 6"x12"x5" Concrete Stair - 6" x 12" - Acid Wash Natural Gray w	ith Concrete with	13/401 15/L401	452 SF 1,489 SF
3/STRS-GR	Shadowline Granite Treads on Concrete Base - 6"x12"		13/401	1,409 SF
			10/401	1,272 01
04 SITE	EWALLS			
Keynote		Detail VS	F / FF	
4/CW6 4/CW6-HT12	6" Concrete Wall Boardform Hot Tub Wall - 12		98 SF 80 SF	
4/CW8	8" Concrete Wall Boardform		66 SF	
4/CW12 4/CW12-BASALT	12" Concrete Wall Boardform 12" Basalt		27 SF 70 SF	
4/CW24	24" Concrete Wall Boardform		19 SF	
4/CW24-BASALT	24" Basalt	17/401 2	78 SF	
~ -	DMETRIC AND SECTION VIEWS OF WALLS THEIR ELEVATI	ON RELATIONSHIPS		
05 SITE	E AMENITIES			
Keynote		Detail		Cou
5/BIKE	Surface Mount Mild Steel	7/L402		
5/BOULDER 5/FF	Basalt Boulder Pyre-T 96"x36"x15" - fire feature by Outdoor	18/401 3/402		11
	Elements			
5/SF-1SEAT	MamaGreen_BND011_BONDI BEAU 1-seater.0001	INT DES		Î
5/SF-4SEAT	MamaGreen_BND023_BONDI BEAU 4-seater	INT DES		
5/SF-ADCHR	Grand Adirondack Chair - Ipe - The Best Adirondack Chair.com	INT DES		
5/SF-ADCHR2	MammaGreen_BND001_BONDI Adirondack	INT DES		
5/SF-BTABLE 5/SF-CHAIR	Bistro Table (TBD with ID) MamaGreen_Allux_Casual Chair (MZ037)	INT DES INT DES		
5/SF-DINING1	MamaGreen_Allux Dining Table (MZ209)	INT DES		
5/SF-DINING2 5/SF-DNG2	MamaGreen_Allux Dining Table (MZ211) Dining Table (Interior Designer)	INT DES INT DES		
5/SF-LOUNG_1	MamaGreen_Allux_Lounger with wooden wheels	INT DES		
5/SF_TABLE-SIDE	(MZ500) 18" Side Table - Per Interior Design	INT DES		
5/WF-POOL	POOL	CLOWARD		
5/WF-HT	Hot Tub	CLOWARD		208 SF
06 SITE	E RAILINGS AND FENCES			
Keynote		Detail		LF
6/GR18	Kukio - Flat - Space - Wire Mesh - 18"	8/L402		45
6/GR42	Kukio - Flat - Space - Wire Mesh - 42"	1/L403		27
6/HR36	Kukio - Posts - Flat - Spaced - 36"	6/L403		157 228
THE SPECIFIED VAR	MATCH IN WITH THE OKA DETAIL FOR THE KUKIO HAND / (IATIONS OF NO-MESH AND HEIGHT DIFFERENCES	guardrail. Adjust	DESIGN TO N	IEET
07 site	ELIGHTING			
Keynote		Detail		Coun
00				
	E DRAINAGE	Deteil		Coun
Keynote		Detail		Coun
Keynote		Detail		Length
00				Ū
	NTING AREAS			
Keynote		Detail		SF
9/NPA	Slope Stabilization / Native Alpine Groundcover Landscaping Areas			62,637 SF
9/PA	Planting Areas			26,910 SF
9/SOD-LAWN	Lawn			6,592 SF
10				
I U MIS Keynote	CELLANOUS ELEMENTS	Detail		Coun
NCYHULE		Derall		Coun



KEYMAP 3 1" = 200'-0"

DISCLAIMER: THE DESIGNS SHOWN A

THE DESIGNS SHOWN AND DESCRIBED HERIN (INCLUDING ALL TECHNICAL DRAWINGS, GRAPHIC REPRESENTATIONS, AND MODELS THEREOF) ARE PROPRIETARY AND CAN NOT BE COPIED, DUPLICATED, OR COMMERCIALLY EXPLOITED IN WHOLE OR IN PART WITHOUT THE SOLE AND EXPRESS WRITTEN PERMISSION FROM ENVIRONMENTAL PLANNING GROUP GROUP (EPG). ENVIRONMENTAL PLANNING GROUP GROUP (EPG) PROVIDED QUANTITIES ARE CALCULATED BASED ON THE 3D MODEL PROGRESS. CONTRACTORS ARE RESPONSIBLE FOR REVIEWING THE DESIGN AND PROVIDING THEIR OWN CALCULATIONS AND AREAS FOR THE PURPOSES OF COST ESTIMATING / BIDDING, ALL QUANTITIES AND COST ASSUMPTIONS TO BE REVIEWED WITH AND APPROVED BY THE LANDSCAPE ARCHITECT.

THE CLIENT, AND/OR THE CLIENT'S CONTRACTOR, IS RESPONSIBLE FOR ATTAINING OR PROVIDING THE NECESSARY CONSTRUCTION PERMIT FOR CITY CODE COMPLIANCE.

DAVID A. HARRIS 0. 2852864 Signed 11/21/22				
Reserved for permit stamp				
Olsouth Jackson St, Suite 600 Seattle, Washington 98104 USA +1 206 624 5670 olsonkundig.com	project: SOMMET BLANC RESIDENCE 1 ADDRESS PARK CITY, UT			
White Summit Development, LLC PO Box 980022 Park City, Utah 84098				
Acoustic Consultant BRC Acoustics 1932 1st Ave, Suite 620 Seattle, WA 98101 Pool Consultant Cloward H20 2696 N University Ave, Suite 290 Provo, UT 84604 Landscape Architect EPG Design 6949 South High Tech Drive, Suite 100 Midvale, Utah 84047				
Specifications Writer Friday Group 88 Mainelli Road Middlebury, VT Code Consultant Holmes 600 1st Avenue, Suite 200A Seattle, WA 98104 <u>Fire Protection Engineer</u> Jensen Hughes One Research Drive, Suite 305C Westborough, MA 01581				
Vertical Transportation Co Lerch Bates 19515 North Creek Parkw Bothell, WA 98011 Structural Engineer Magnusson Klemencic A 1301 5th Ave, Suite 3200 Seattle, WA 98101 Lighting Designer O- 1319 SE MLK Blvd, Suite	ray, Suite 304 Associates			
1319 SE MLK Blvd, Suite 210 Portland, Oregon 97219 Building Envelope Consultant RDH 2101 N 34th St Seattle, WA 98103 Accessibility Consultant Studio Pacifica 2144 Westlake Ave N, Suite F Seattle, WA 98109 MEP Engineer WSP USA 1001 Fourth Ave., Suite 3100				
principal architecta project managerGr drawn byGr checked byCh job no. 20	avid Harris ant Hardy ant Hardy aecker			
date Ma	ay 23, 2022			
CONSTRUCTION DOCUMENTS 95%				

LAYOUT & MATERIALS PLAN

L106

May 23, 2022